# FILM-TECH

THE INFORMATION CONTAINED IN THIS ADOBE ACROBAT PDF FILE IS PROVIDED AT YOUR OWN RISK AND GOOD JUDGMENT.

THESE MANUALS ARE DESIGNED TO FACILITATE THE EXCHANGE OF INFORMATION RELATED TO CINEMA PROJECTION AND FILM HANDLING, WITH NO WARRANTIES NOR OBLIGATIONS FROM THE AUTHORS, FOR QUALIFIED FIELD SERVICE ENGINEERS.

IF YOU ARE NOT A QUALIFIED TECHNICIAN, PLEASE MAKE NO ADJUSTMENTS TO ANYTHING YOU MAY READ ABOUT IN THESE ADOBE MANUAL DOWNLOADS.

WWW.FILM-TECH.COM

#### MADE IN U.S.A

#### ESSANNAY ELECTRIC MFG. CO. PARTS LISTS for ESSANNAY "ZIPPER" CHANGEOVERS FOOT SWITCHES and REEL END ALARMS

「あるとなる」である。

行いたが正有

"It is important that the make and model of Projector that the changeovers are used on, be specified and if possible the serial number of the changeover."

> ESSANNAY ELECTRIC MFG. CO. 1438 North Clark Street Chicago 10, Illinois

## ESSANNAY ELECTRIC MFG. CO. PRODUCTS

	$\underline{\text{LIST}}$	
Pair "Zipper" Changeovers complete with Foot Switches	\$ 124.20	
Pair "Zipper" Changeovers less Foot Switches	99 <b>.3</b> 6	
Pair Dual-Purpose (Sight & Sound) "Zipper" Changeovers complete with Foot Switches	180.00	
Foot Switches only - each	16 <b>.56</b>	
Reel End Alarms - each	14.04	
Rewind "Mule"	24.00	
Film Weld - Pints - 1/2 pints and 1 oz. bottles	1.62	pt.
Carbon Jaw Polishers	48.00	

ESSANNAY ELECTRIC MFG. CO. 1438 North Clark Street Chicago 10, Illinois

Delaware -7-6399

,

# BRENKERT BX30S CHANGEOVER

PART MO.

. .

#### DESCRIPTION

## PRICE

BN-2	Main Casting
BN-44	A C Coil (50 cycle) $\dots \dots \dots$
BN-5 BN-6	D C Coil
BN-7 •••••	Armature complete with Flexible shaft & knob. 9.72 Armature knob
BN-9	Steel Armature section
BN-10	Flexible shaft and connector
BN-12 BN-13	Alladuite Sport Adje boron of the state of t
BN-14 BN-15	Flexible shaft tube clamp
BN-16 BN-19	Mounting Bracket
BN-20 BN-21	Name Plate
BN-26 BN-27	Armature speed Adj. screw spring
BN-37 BN-38	Argire Hand, Hand Hod Track

ESSANNAY ELECTRIC MFG. CO. 1438 North Clark Street Chicago 10, Illinois

# SIMPLEX

τ,

#### SUPER & REGULAR REAR SHUTTER

• .

PART NO.	DESCRIPTION	PRICE
SRZ-1 SRZ-2 SRZ-4 SRZ-5 SRZ-6 SRZ-7 SRZ-7 SRZ-8 SRZ-9 SRZ-10 SRZ-10 SRZ-10 SRZ-10 SRZ-11 SRZ-12 SRZ-12 SRZ-13 SRZ-14 SRZ-15 SRZ-16 SRZ-20 SRZ-20 SRZ-21 SRZ-26 SRZ-27 SRZ-28 SRZ-28 SRZ-29 SRZ-29 SRZ-29 SRZ-29 SRZ-29 SRZ-29 SRZ-20	Main Casting Shutter A C Coil D C Coil 3-wire cable in conduit Armature complete with Flexible shaft & knob Armature knob Steel Armature section Brass Armature section Flexible shaft and connector Armature speed adj. screw Armature speed adj. screw nut Flexible shaft tube Flexible shaft tube Flexible shaft tuve clamp & screws Armature speed adj. ball Shutter swival pivot & set screws Name plate Wire conduit only Armature speed adj. ball spring Fire shutter lift Rod Fire shutter lift Rod knob Fire shutter lift Rod knob	\$ 21.00 2.88 16.56 18.00 5.04 9.72 1.08 2.88 3.60 3.60 3.60 3.60 3.60 2.88 3.60 3.60 2.88 3.60 3.60 2.88 3.60 3.60 2.88 3.60 3.66 2.88 3.66 2.88 3.66 3.66 2.88 3.66 3.66 3.66 3.66 3.66 3.66 3.66 3
SRZ-32 SRZ-33 SRZ-34 SRZ-35	Fire shutter lift Rod toggle screw	1.56 .72 1.08 .36

ESSANNAY ELECTRIC MFG. CO. 1438 North Clark Street Chicago 10, Illinois

## SIMPLEX SXL CHANGEOVER

ł.

i

2

PART NO.	DESCRIPTION	PRICE
SXL-4	Main Casting A C Coil D C Coil 3 wire cable in conduit Armature complete with Flexible shaft & Knob	16.56 18.00 5.04
SXL-9 SXL-10 SXL-11 SXL-12 SXL-13 SXL-14 SXL-15 SXL-16 SXL-20 SXL-21	Armature knob Steel Armature section. Brass Armature section Flexible shaft and connector Armature speed Adj. screw Armature speed Adj. screw nut Flexible shaft tube Flexible shaft tube Armature speed Adj. ball Shutter swival pivot & set screw Name Plate	1.08 2.88 3.60 3.60 .72 .38 2.38 2.38 2.36 2.16 2.88
SXL-27 SXL-34 SXL-35 SXL-36	<ul> <li>Wire conduit only</li> <li>Armature speed Adj. ball spring</li> <li>Right hand, Hand Rod Knob</li> <li>Right hand, Hand Rod Washer</li> <li>Right hand, Hand Rod</li> <li>Right hand, Hand Rod</li> <li>Right hand, Hand Rod</li> </ul>	•36 1.08 •36 2.40

ESSANNAY ELECTRIC MFG. CO. 1438 North Clark Street Chicago 10, Illinois

# CENTURY CHANGEOVER

PART NO.	DESCRIPTION	PRICE
C-2 C-2A C-4 C-5 C-6 C-7 C-8 C-9 C-10 C-11 C-12 C-13 C-14 C-15	DESCRIPTION Main Casting Shutter Shutter set screws A C Coil D C Coil Wire cable in conduit Armature complete with Flexible shaft & knob Armature Knob Steel Armature section Brass Armature section Flexible shaft & Connector Armature speed Adj. Screw Armature speed Adj. Screw nut Flexible shaft tube Flexible shaft tube Flexible shaft tube clamp & screws Armature speed Adj. screw spring Name Plate	\$21.00 2.88 .36 16.56 18.00 5.04 9.72 1.08 2.88 3.60 3.60 3.60 3.60 3.60 3.60 3.60 3.60
~ ~ /		1.08
C-27 C-37	Armature speed Adj. screw ball Right hand, Hand Rod Right hand, Hand Rod Knob Right hand, Hand Rod locking nut	•36 2•40 1•08 •36

ESSAMMAY ELECTRIC MFG. CO. 1438 North Clark Street Chicago 10, Illinois

Delaware 7-6399

PRICE

....

# MOTIOGRAPH "AA"

3

PART NO.	TSCRIPTION	PRICE
MNAA-1 MNAA-2 MNAA-2B MNAA-3	Main Casting Shutter Shutter set screws D C Coil Armature steel section Armature brass section Flexible shaft and connector Armature speed adj. screw Armature speed adj. screw Flexible shaft tube Flexible shaft tube Flexible shaft tube Clamp & screw Armature speed adj. ball Name Flate Armature speed adj. ball spring Right hand, Hand Rod Right hand, Hand Rod Knob Right hand, Hand Rod Knob locking nut	2 88 18 00 16 56 2 88 3 60 3 60 72 36 2 88 36 2 88 36 2 88 36 2 88 36 2 88 36 2 88 36 1 08 1 08

ESSANNAY ELECTRIC MFG. CO. 1438 North Clark Street Chicago 10, Illinois

# PRO-50 WENZEL CHANGEOVER

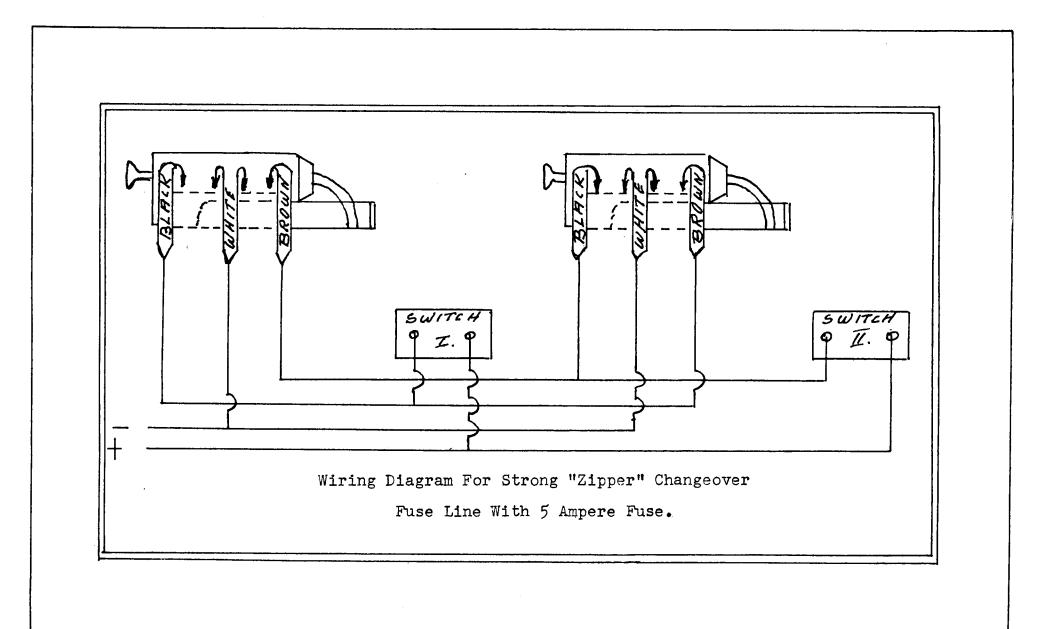
ESSANNAY ELECTRIC MFG. CO. 1438 North Clark Street Chicago 10, Illinois

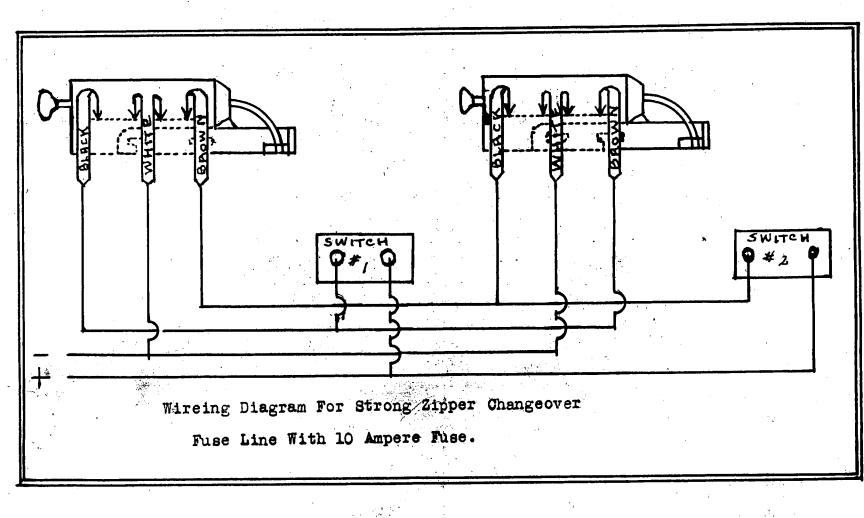
# RCA 16MM TV Changeover

.

•

ESSANNAY ELECTRIC MFG. CO. 1438 North Clark Street Chicago 10, Illinois





# FOOT SWITCH

.

÷.

PART NO.	DESCRIPTION	PRICE
	Treadle Hinge Pin Treadle Hinge Pin Nut Treadle return plunger Treadle return plunger spring Two wire terminal block and screws Micro Switch Element Terminal Fibre insulator Treadle adjusting nut Treadle adjusting nut bolt Resistor (condenser) Flat spring return Switch mounting screws and nut Switch fibre insulation Terminal block mounting screw Thermostat Thermostat bracket Thermostat bracket mounting screws (2) and nut Three way Micro Switch Element	72 22 2.16 72 1.56 5.76 22 .22 .36 1.08 .94 .14 29 .14 3.60 1.08 .12
	ESSANNAY ELECTRIC MFG. CO.	

1438 North Clark Street Chicago 10, Illinois

# REEL FND ALARMS

•

PART NO.	DESCRIPTION	PRICE
REA-1 REA-2 REA-3 REA-4 REA-5 REA-6 REA-7 REA-6 REA-7 REA-8 REA-9 REA-10 REA-11 REA-11 REA-12 REA-13 REA-14 REA-16	Vibrator Arm\$ Small Clamp Large Clamp Bell Support Vibrator Reed Vibrator reed clamp screws & washers Vibrator Arm spring Bell Hex adj. fibre disc Hex adj. lock nut Vibrator Arm bolt & nuts Bell Spacer Bolts for Clamps Bell screw & nut Washers Washers Bell support screws Vibrator arm spring screw	
	· · · · · · · · · · · · · · · · · · ·	

•

ESSANNAY ELECTRIC MFG. CO. 1438 North Clark Street Chicago 10, Illinois

CARBON JAW POLISHER

-

.

FART NO.	DESCRIPTION	PRICE
MP-2 MP-3 MP-4 MP-5 MP-6 MP-7	Grinderon application Contact Grinder Yoke Yoke Mounting Screw & Washer Polisher Quill Polisher Quill set screw Polisher Quill Pin Grinder Strap Grinder screw & washer Clamp Spring Clamp Spring, Chain with Fasteners Contact Polisher Cloth	36 2.70 36 2.16 1.62 48

~

ESSANNAY ELECTRIC MFG. CO. 1438 North Clark Street Chicago 10, Illinois

Essannay Electric Manufacturing Co.

MANUFACTURERS OF STRONG ELECTRIC CHANGEOVERS . . CHICAGO, ILLINOIS . . TELEPHONE 1438 North Clark Street 10 DELaware 6399

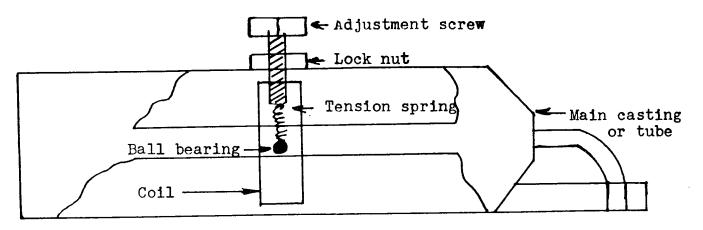
INSTRUCTIONS FOR ADJUSTING "STRONG ZIPPER CHANGEOVERS"

After installation, screw down the adjustment SCREW located on the top of the Changeover, so that when the Foot Switch is stepped on the Changeover REFUSES to OPEN.

Then BACK OFF this Adjustment SCREW until stepping on the Foot Switch will cause the Shutter to come up to the TOP and just TOUCH the main casting WITHOUT hitting it and REBOUNDING DOWN.

IF this Adjustment SCREW is too loose the SHUTTER will come up with such force that it will hit the main casting or tubing with such force and rebound down, giving the illusion that the shutter has not come up far enough.

After the proper adjustment has been obtained LOCK the Adjustment SCREW by means of the LOCK NUT.



If at any time it is necessary to remove the armature rod that extends through the center of the coil, care should be taken to REMOVE THE BALL BEARING AND TENSION SPRING FIRST.